**Selected Socio-Economic Data** 

### **Craighead County, Arkansas**

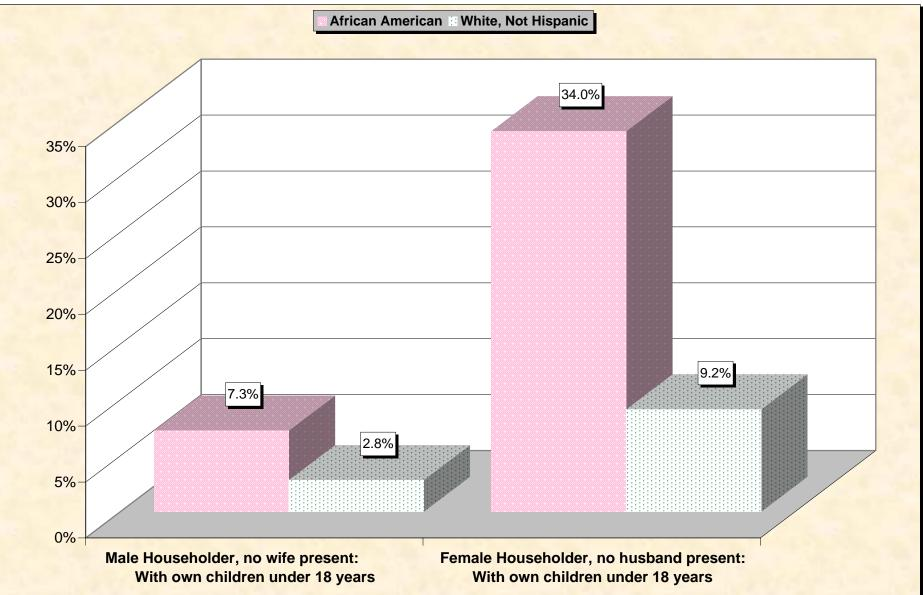
### African American and White, Not Hispanic

Data Set: Census 2000 Summary File 3 (SF 3) - Sample Data

www.fairdata2000.com

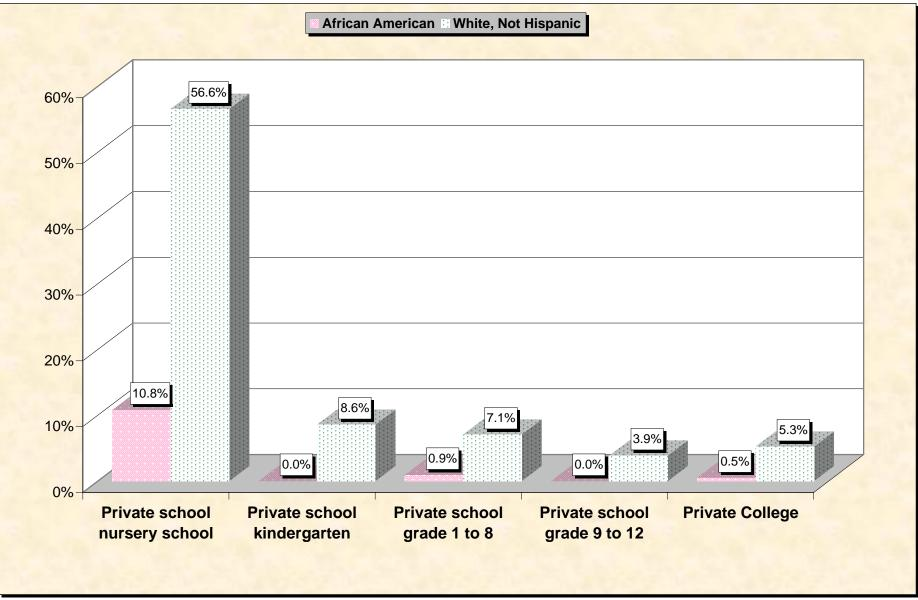
<u>7-May-03</u>

# Chart 1 -- Single-Parent Family Households (Householder 15 to 64 years) Craighead County, Arkansas



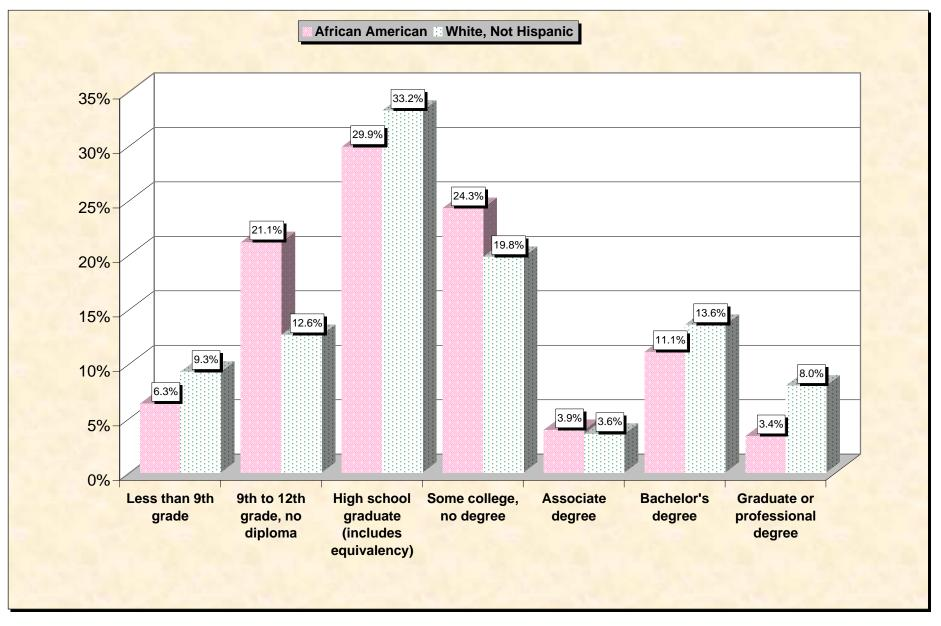
Source: Data Set: Census 2000 Summary File 3 (SF 3) - Sample Data - P146B. HOUSEHOLDS BY AGE OF HOUSEHOLDER BY HOUSEHOLD TYPE (INCLUDING LIVING ALONE) BY PRESENCE OF OWN CHILDREN UNDER 18 YEARS (BLACK OR AFRICAN AMERICAN ALONE HOUSEHOLDER) [31] - Universe: Households with a householder who is Black or African American alone; P146I. HOUSEHOLDS BY AGE OF HOUSEHOLDER BY HOUSEHOLD TYPE (INCLUDING LIVING ALONE) BY PRESENCE OF OWN CHILDREN UNDER 18 YEARS (WHITE ALONE, NOT HISPANIC OR LATINO HOUSEHOLDER) [31] - Universe: Households with a householder (WHITE ALONE, NOT HISPANIC OR LATINO HOUSEHOLDER) [31] - Universe: Households with a householder who is White alone, not Hispanic or Latino.

# Chart 2 -- Private School Enrollment (3 years and over) Craighead County, Arkansas



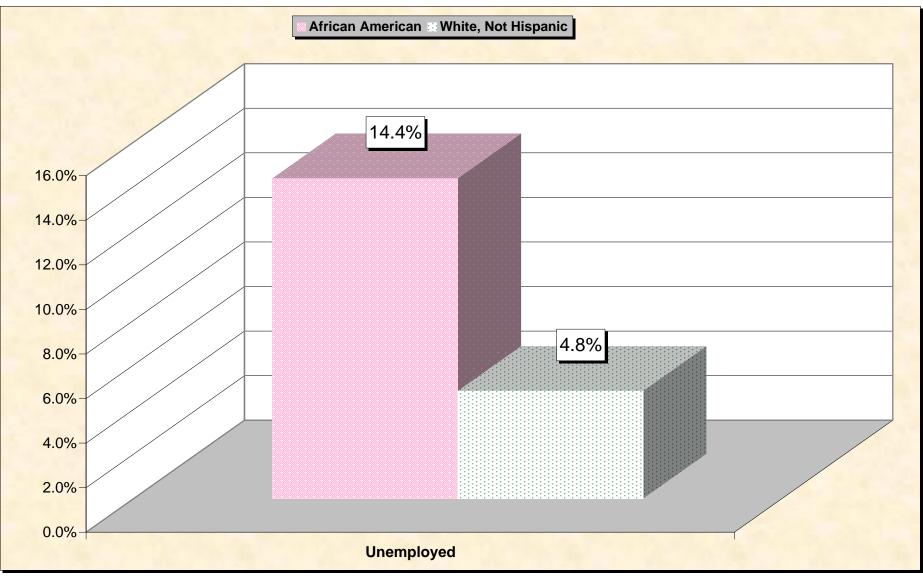
Source: Data Set: Census 2000 Summary File 3 (SF 3) - Sample Data -- P147B. SCHOOL ENROLLMENT BY LEVEL OF SCHOOL BY TYPE OF SCHOOL FOR THE POPULATION 3 YEARS AND OVER (BLACK OR AFRICAN AMERICAN ALONE) [17] - Universe: Black or African American alone 3 years and over; P147I. SCHOOL ENROLLMENT BY LEVEL OF SCHOOL BY TYPE OF SCHOOL FOR THE POPULATION 3 YEARS AND OVER (WHITE ALONE, NOT HISPANIC OR LATINO) [17] - Universe: White alone, not Hispanic or Latino population 3 years and over.

# Chart 3 -- Educational Attainment (25 years and over) Craighead County, Arkansas



Source: Data Set: Census 2000 Summary File 3 (SF 3) - Sample Data -- P148B. SEX BY EDUCATIONAL ATTAINMENT FOR THE POPULATION 25 YEARS AND OVER (BLACK OR AFRICAN AMERICAN ALONE) [17] - Universe: Black or African American alone 25 years and over; P148I. SEX BY EDUCATIONAL ATTAINMENT FOR THE POPULATION 25 YEARS AND OVER (WHITE ALONE, NOT HISPANIC OR LATINO) [17] - Universe: White alone, not Hispanic or Latino population 25 years and over.

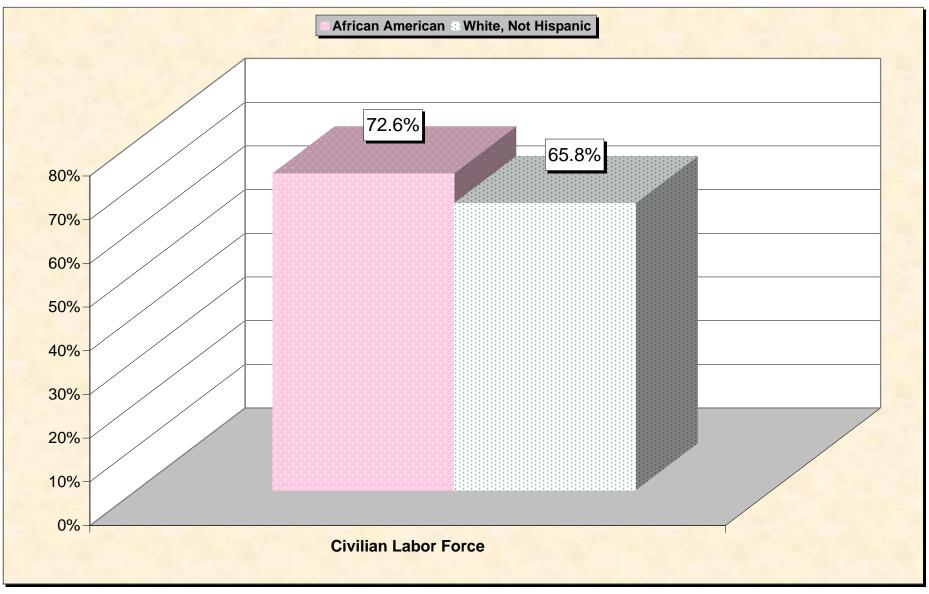
# Chart 4 -- Unemployment Rate (Civilian Labor Force) Craighead County, Arkansas



Note: Unemployment rate is defined as a percentage of the civilian labor force.

Source: Data Set: Census 2000 Summary File 3 (SF 3) - Sample Data -- P150B. SEX BY EMPLOYMENT STATUS FOR THE POPULATION 16 YEARS AND OVER (BLACK OR AFRICAN AMERICAN ALONE) [15] - Universe: Black or African American alone 16 years and over; P150I. SEX BY EMPLOYMENT STATUS FOR THE POPULATION 16 YEARS AND OVER (WHITE ALONE, NOT HISPANIC OR LATINO) [15] - Universe: White alone, not Hispanic or Latino population 16 years and over.

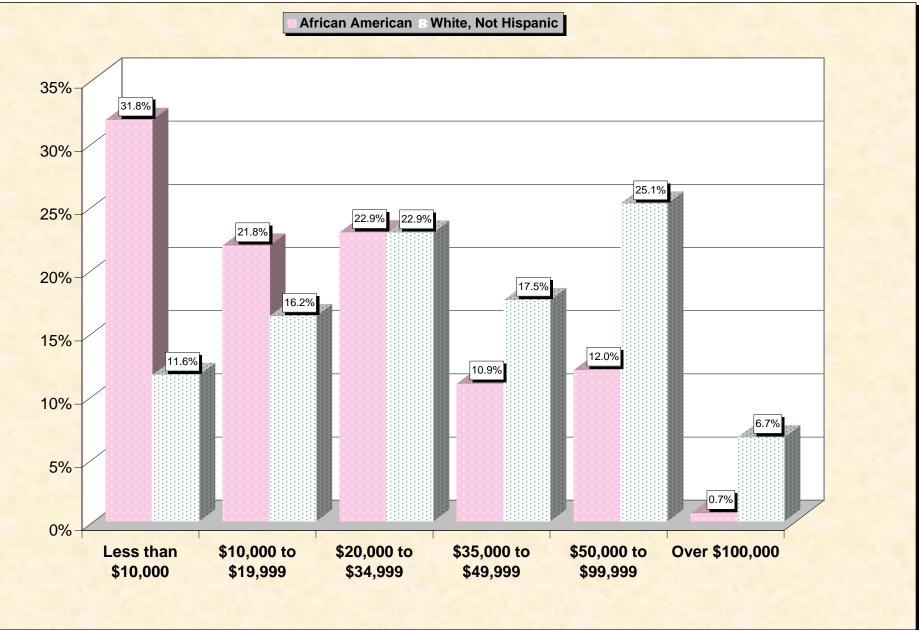
# Chart 5 -- Labor Force Participation (Civilian Labor Force) Craighead County, Arkansas



#### Note: Labor force participation rate is defined as a percentage of the civilian population over 16.

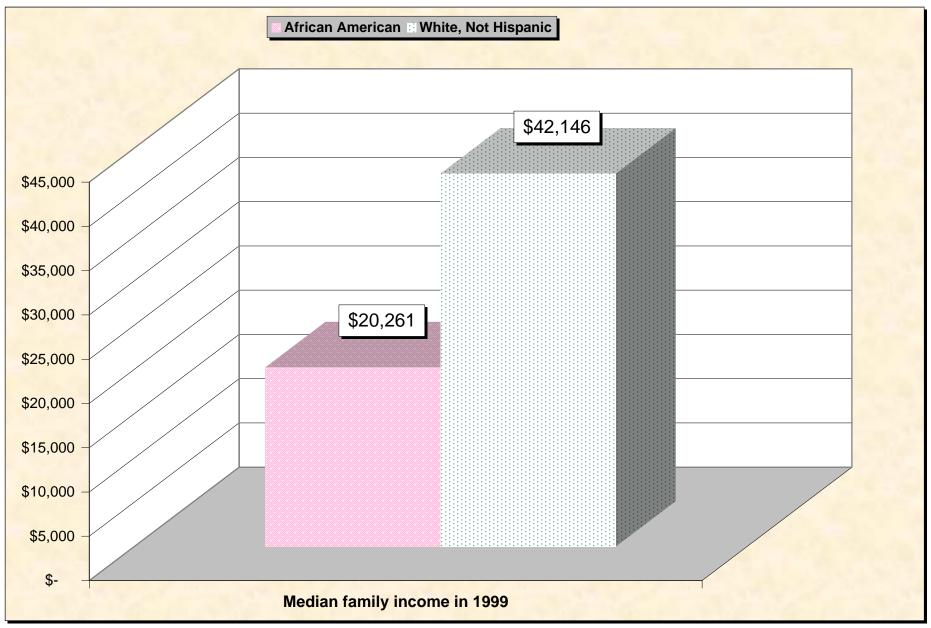
Source: Data Set: Census 2000 Summary File 3 (SF 3) - Sample Data -- P150B. SEX BY EMPLOYMENT STATUS FOR THE POPULATION 16 YEARS AND OVER (BLACK OR AFRICAN AMERICAN ALONE) [15] - Universe: Black or African American alone 16 years and over; P150I. SEX BY EMPLOYMENT STATUS FOR THE POPULATION 16 YEARS AND OVER (WHITE ALONE, NOT HISPANIC OR LATINO) [15] - Universe: White alone, not Hispanic or Latino population 16 years and over.

### Chart 6 -- Household Income in 1999 Craighead County, Arkansas



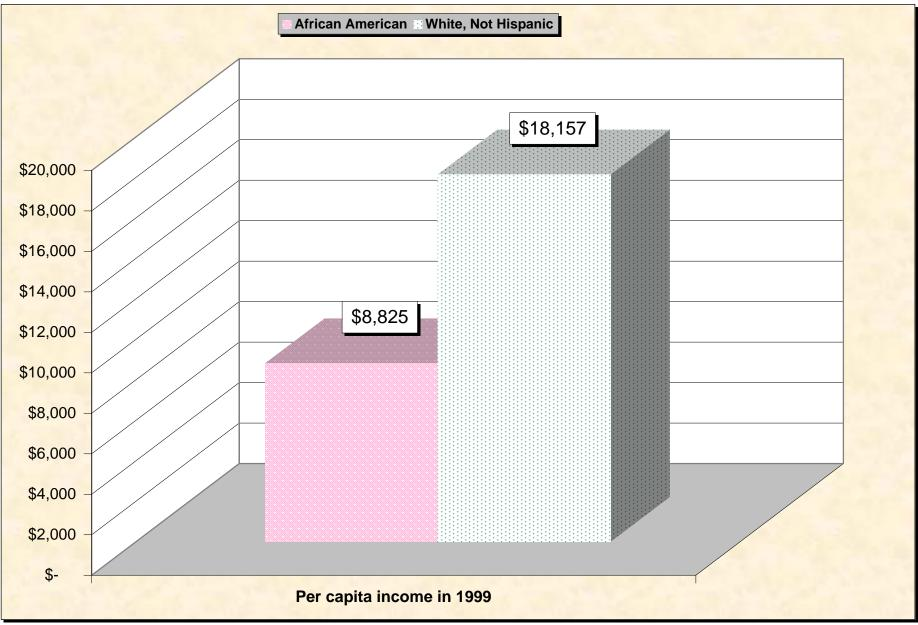
Source: Data Set: Census 2000 Summary File 3 (SF 3) - Sample Data -- P151B. HOUSEHOLD INCOME IN 1999 (BLACK OR AFRICAN AMERICAN ALONE HOUSEHOLDER) [17] - Universe: Households with a householder who is Black or African American alone; P151I. HOUSEHOLD INCOME IN 1999 (WHITE ALONE, NOT HISPANIC OR LATINO HOUSEHOLDER) [17] - Universe: Households with a householder who is White alone, not Hispanic or Latino.

# Chart 7 -- Median Family Income In 1999 Craighead County, Arkansas



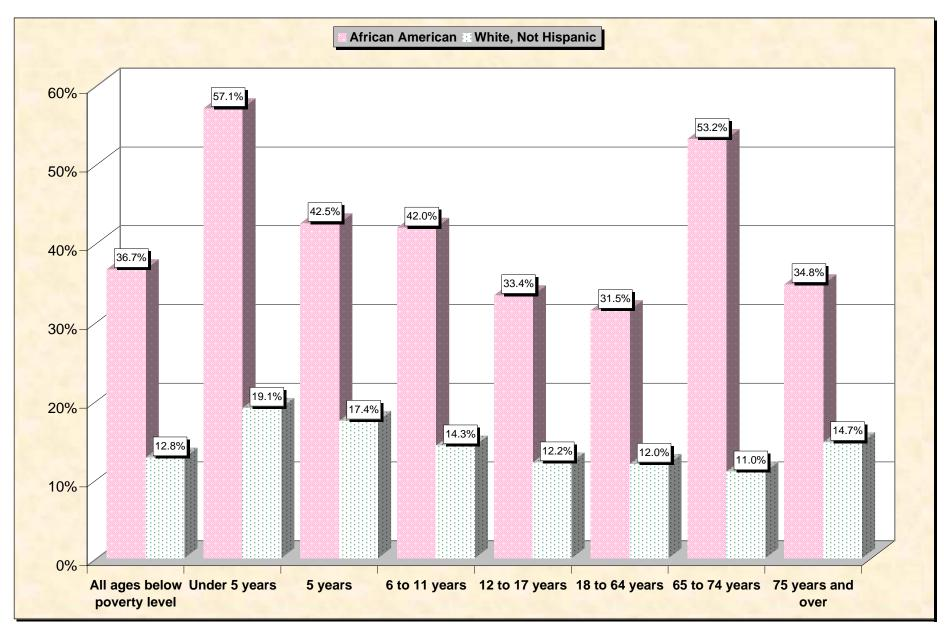
Source: Data Set: Census 2000 Summary File 3 (SF 3) - Sample Data -- P155B. MEDIAN FAMILY INCOME IN 1999 (DOLLARS) (BLACK OR AFRICAN AMERICAN ALONE HOUSEHOLDER) [1] - Universe: Families with a householder who is Black or African American alone; P155I. MEDIAN FAMILY INCOME IN 1999 (DOLLARS) (WHITE ALONE, NOT HISPANIC OR LATINO HOUSEHOLDER) [1] - Universe: Families with a householder who is White alone, not Hispanic or Latino.

# Chart 8 -- Per Capita Income In 1999 Craighead County, Arkansas



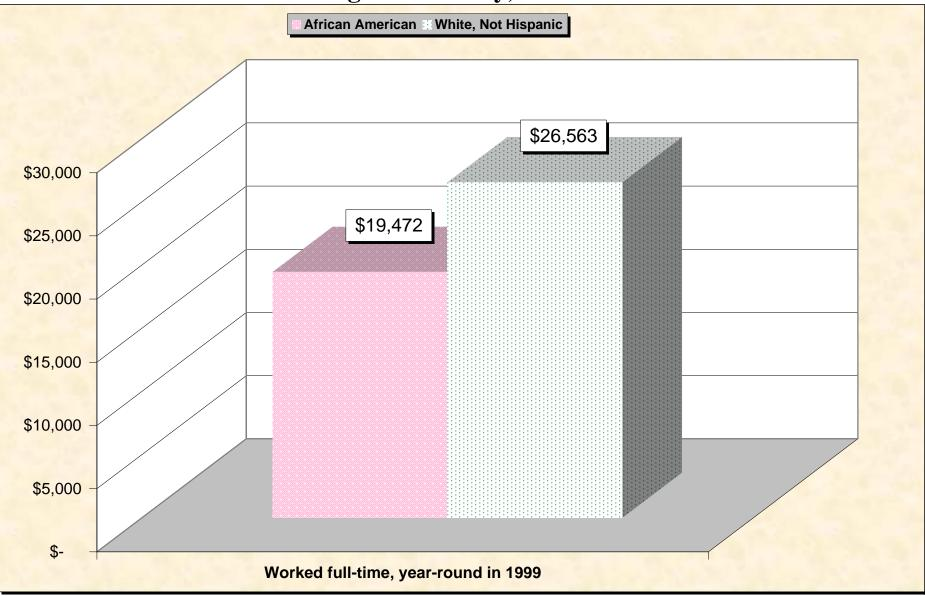
Source: Data Set: Census 2000 Summary File 3 (SF 3) - Sample Data -- P157B. PER CAPITA INCOME IN 1999 (DOLLARS) (BLACK OR AFRICAN AMERICAN ALONE) [1] - Universe: Black or African American alone; P157I. PER CAPITA INCOME IN 1999 (DOLLARS) (WHITE ALONE, NOT HISPANIC OR LATINO) [1] - Universe: White alone, not Hispanic or Latino population.

# Chart 9 -- Income in 1999 Below Poverty Level by Age Craighead County, Arkansas



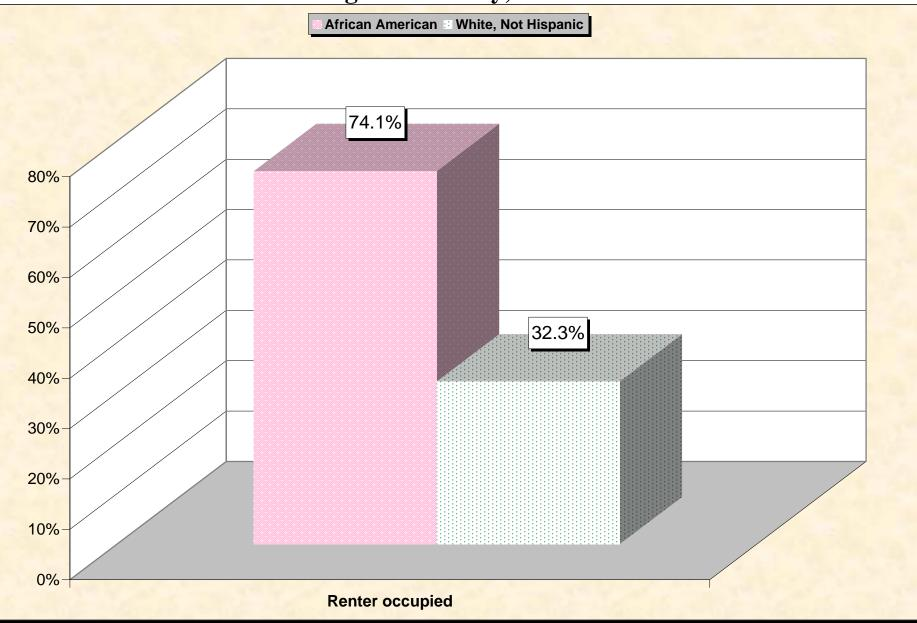
Source: Data Set: Census 2000 Summary File 3 (SF 3) - Sample Data -- P159B. POVERTY STATUS IN 1999 BY AGE (BLACK OR AFRICAN AMERICAN ALONE) [17] - Universe: Black or African American alone for whom poverty status is determined; P159I. POVERTY STATUS IN 1999 BY AGE (WHITE ALONE, NOT HISPANIC OR LATINO) [17] - Universe: White alone, not Hispanic or Latino population for whom poverty status is determined.

# Chart 10 -- Median Earnings in 1999 Craighead County, Arkansas



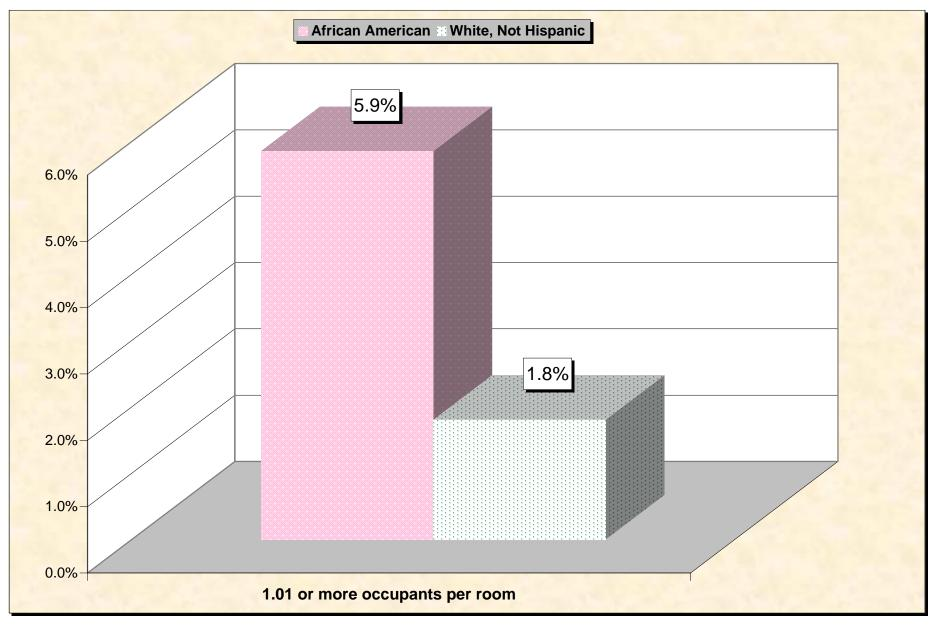
Source: Data Set: Census 2000 Summary File 3 (SF 3) - Sample Data -- PCT74B. MEDIAN EARNINGS IN 1999 (DOLLARS) BY WORK EXPERIENCE IN 1999 BY SEX FOR THE POPULATION 16 YEARS AND OVER WITH EARNINGS (BLACK OR AFRICAN AMERICAN ALONE) [6] - Universe: Black or African American alone 16 years and over with earnings in 1999; PCT74I. MEDIAN EARNINGS IN 1999 (DOLLARS) BY WORK EXPERIENCE IN 1999 BY SEX FOR THE POPULATION 16 YEARS AND OVER WITH EARNINGS (WHITE ALONE, NOT HISPANIC OR LATINO) [6] - Universe: White alone, not Hispanic or Latino population 16 years and over with earnings in 1999.

# Chart 11 -- Renter-Occupied Housing Craighead County, Arkansas



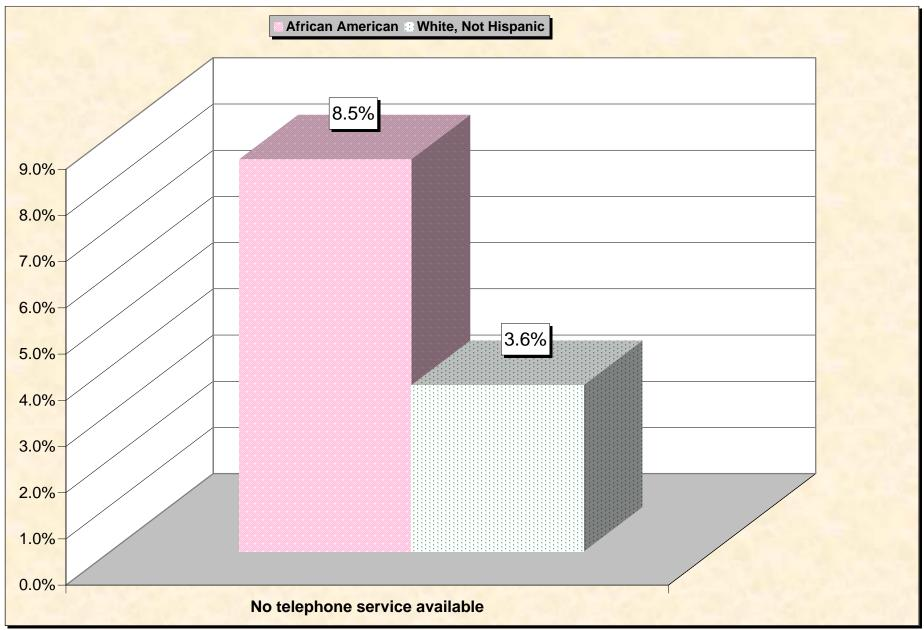
Source: Data Set: Census 2000 Summary File 3 (SF 3) - Sample Data -- H11. TENURE BY RACE OF HOUSEHOLDER [17] - Universe: Occupied housing units; H13. TENURE (WHITE ALONE, NOT HISPANIC OR LATINO HOUSEHOLDER) [3] - Universe: Occupied housing units with a householder who is White alone, not Hispanic or Latino.

# Chart 12 -- Occupants Per Room (Crowding) by Household Craighead County, Arkansas



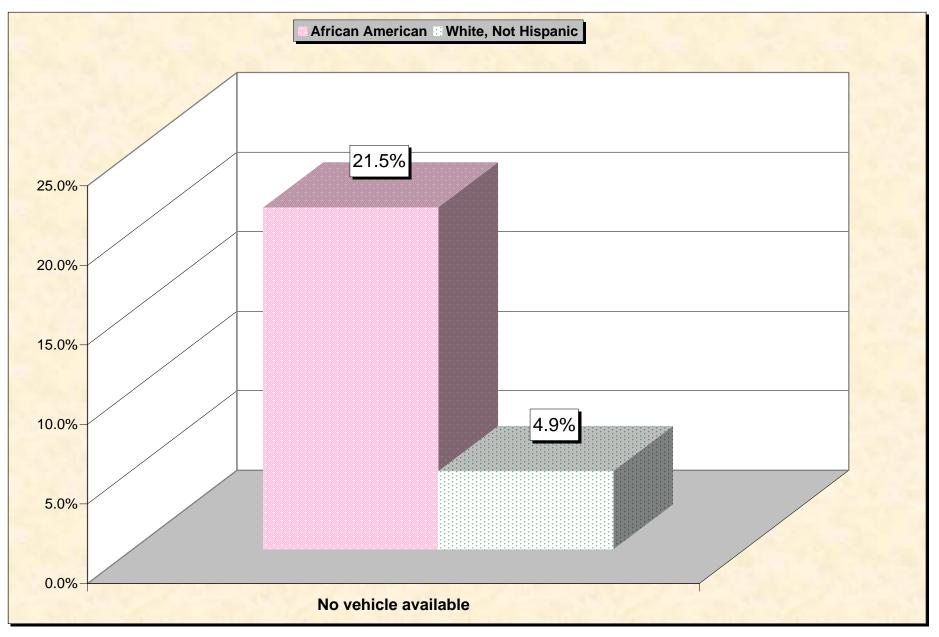
Source: Data Set: Census 2000 Summary File 3 (SF 3) - Sample Data -- HCT29B. OCCUPANTS PER ROOM (BLACK OR AFRICAN AMERICAN ALONE HOUSEHOLDER) [3] - Universe: Occupied housing units with a householder who is Black or African American alone; HCT29I. OCCUPANTS PER ROOM (WHITE ALONE, NOT HISPANIC OR LATINO HOUSEHOLDER) [3] - Universe: Occupied housing units with a householder who is White alone, not Hispanic or Latino.

# Chart 13 -- Lack of Telephone Service by Household Craighead County, Arkansas



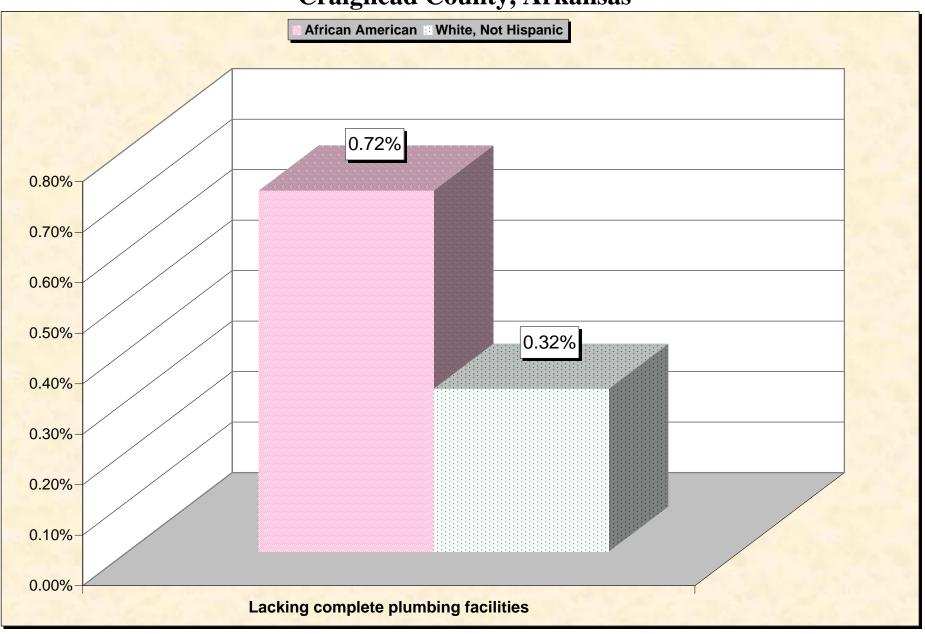
Source: Data Set: Census 2000 Summary File 3 (SF 3) - Sample Data -- HCT32B. TELEPHONE SERVICE AVAILABLE (BLACK OR AFRICAN AMERICAN ALONE HOUSEHOLDER) [3] - Universe: Occupied housing units with a householder who is Black or African American alone; HCT32I. TELEPHONE SERVICE AVAILABLE (WHITE ALONE, NOT HISPANIC OR LATINO HOUSEHOLDER) [3] - Universe: Occupied housing units with a householder who is White alone, not Hispanic or Latino.

# Chart 14 -- Lack of Vehicle By Household Craighead County, Arkansas



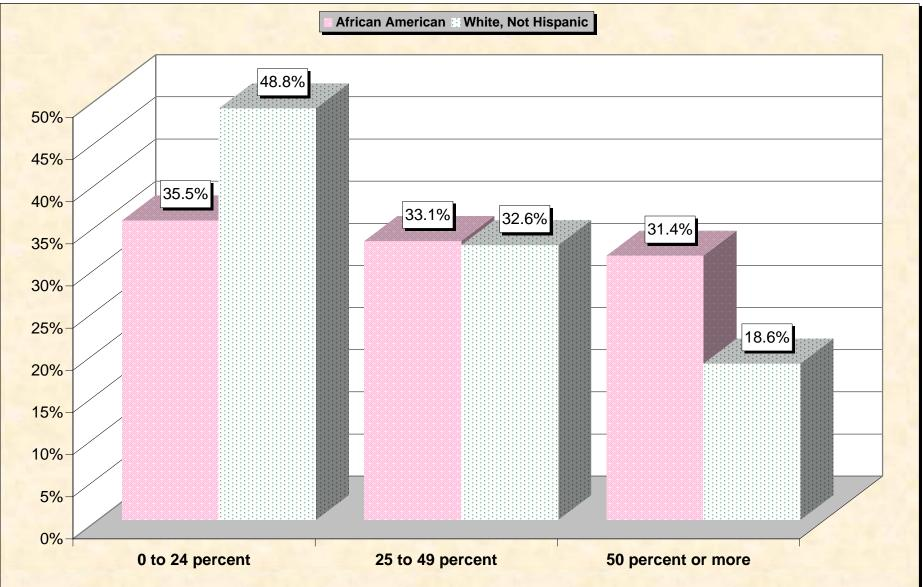
Source: Data Set: Census 2000 Summary File 3 (SF 3) - Sample Data -- HCT33B. VEHICLES AVAILABLE (BLACK OR AFRICAN AMERICAN ALONE HOUSEHOLDER) [3] - Universe: Occupied housing units with a householder who is Black or African American alone;; HCT33I. VEHICLES AVAILABLE (WHITE ALONE, NOT HISPANIC OR LATINO HOUSEHOLDER) [3] - Universe: Occupied housing units with a householder who is White alone, not Hispanic or Latino.

# Chart 15 -- Lack of Plumbing By Household Craighead County, Arkansas



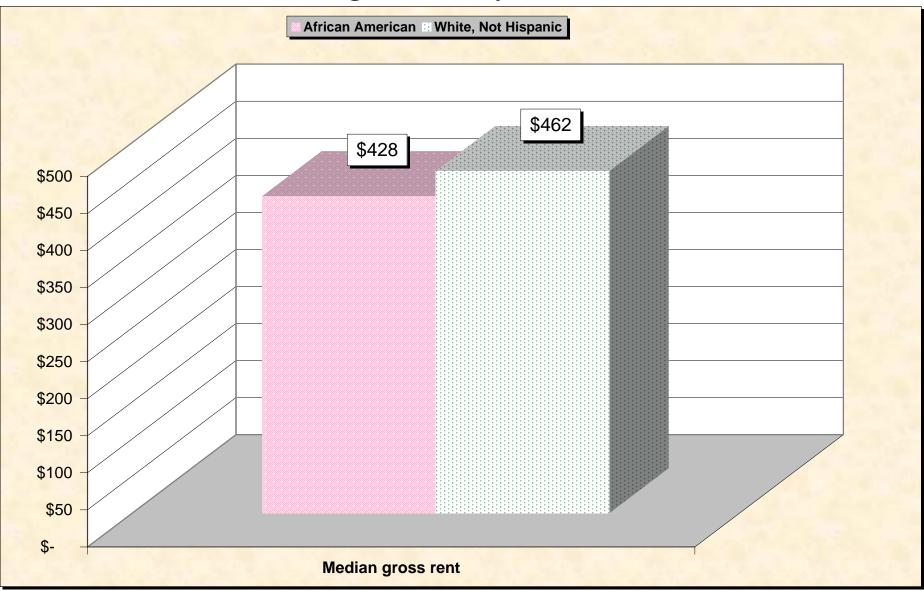
Source: Data Set: Census 2000 Summary File 3 (SF 3) - Sample Data -- HCT34B. PLUMBING FACILITIES (BLACK OR AFRICAN AMERICAN ALONE HOUSEHOLDER) [3] - Universe: Occupied housing units with a householder who is Black or African American alone; HCT34I. PLUMBING FACILITIES (WHITE ALONE, NOT HISPANIC OR LATINO HOUSEHOLDER) [3] - Universe: Occupied housing units with a householder who is White alone, not Hispanic or Latino.

# Chart 16 -- Gross Rent as a Percentage of Household Income in 1999 Craighead County, Arkansas



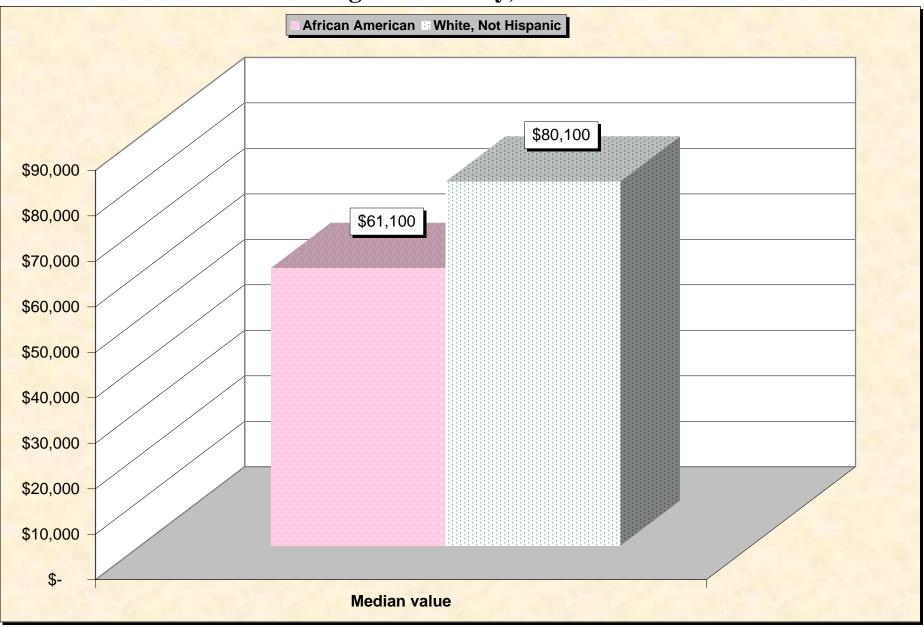
Source: Data Set: Census 2000 Summary File 3 (SF 3) - Sample Data -- HCT39B. GROSS RENT AS A PERCENTAGE OF HOUSEHOLD INCOME IN 1999 (BLACK OR AFRICAN AMERICAN ALONE HOUSEHOLDER) [11] - Universe: Specified renter-occupied housing units with a householder who is Black or African American alone; HCT39I. GROSS RENT AS A PERCENTAGE OF HOUSEHOLD INCOME IN 1999 (WHITE ALONE, NOT HISPANIC OR LATINO HOUSEHOLDER) [11] - Universe: Specified renter-occupied housing units with a householder) [11] - Universe: Specified renter-occupied housing units with a householder who is White alone, not Hispanic or Latino.

# Chart 17 -- Median Gross Rent By Household Craighead County, Arkansas



Source: Data Set: Census 2000 Summary File 3 (SF 3) - Sample Data -- HCT37B. MEDIAN GROSS RENT (DOLLARS) (BLACK OR AFRICAN AMERICAN ALONE HOUSEHOLDER) [1] - Universe: Specified renter-occupied housing units paying cash rent with a householder who is Black or African American alone; HCT37I. MEDIAN GROSS RENT (DOLLARS) (WHITE ALONE, NOT HISPANIC OR LATINO HOUSEHOLDER) [1] - Universe: Specified renter-occupied housing units paying cash rent with a householder who is material and the space of the state of the s

# Chart 18 -- Median Home Value By Household Craighead County, Arkansas



Source: Data Set: Census 2000 Summary File 3 (SF 3) - Sample Data -- HCT42B. MEDIAN VALUE (DOLLARS) (BLACK OR AFRICAN AMERICAN ALONE HOUSEHOLDER) [1] - Universe: Specified owner-occupied housing units with a householder who is Black or African American alone; HCT42I. MEDIAN VALUE (DOLLARS) (WHITE ALONE, NOT HISPANIC OR LATINO HOUSEHOLDER) [1] - Universe: Specified owner-occupied housing units with a householder who is White alone, not Hispanic or Latino.

### HOUSEHOLDS BY AGE OF HOUSEHOLDER BY HOUSEHOLD TYPE (INCLUDING LIVING ALONE) BY PRESENCE OF OWN CHILDREN UNDER 18 YEARS

#### Source data for Chart 1

	African American	White, Not Hispanic
	Craighead County,	Craighead County,
	Arkansas	Arkansas
Total:	2,304	29,138
Householder 15 to 64 years:	2,148	23,261
Family households:	1,416	17,203
Married-couple family:	585	13,762
With own children under 18 years	406	7,228
No own children under 18 years	179	6,534
Other family:	831	3,441
Male householder, no wife present:	176	801
With own children under 18 years	103	488
No own children under 18 years	73	313
Female householder, no husband present:	655	2,640
With own children under 18 years	482	1,577
No own children under 18 years	173	1,063
Nonfamily households:	732	6,058
Householder living alone	544	4,530
Householder not living alone	188	1,528
Householder 65 years and over:	156	5,877
Family households:	76	3,001
Married-couple family:	34	2,491
With own children under 18 years	8	5
No own children under 18 years	26	2,486
Other family:	42	510
Male householder, no wife present:	0	104
With own children under 18 years	0	4
No own children under 18 years	0	100
Female householder, no husband present:	42	406
With own children under 18 years	0	1
No own children under 18 years	42	405
Nonfamily households:	80	2,876
Householder living alone	80	2,780
Householder not living alone	0	96

Source: Data Set: Census 2000 Summary File 3 (SF 3) - Sample Data - P146B. HOUSEHOLDS BY AGE OF HOUSEHOLDER BY HOUSEHOLD TYPE (INCLUDING LIVING ALONE) BY PRESENCE OF OWN CHILDREN UNDER 18 YEARS (BLACK OR AFRICAN AMERICAN ALONE HOUSEHOLDER) [31] - Universe: Households with a householder who is Black or African American alone; P146I. HOUSEHOLDS BY AGE OF HOUSEHOLDER BY HOUSEHOLD TYPE (INCLUDING LIVING ALONE) BY PRESENCE OF OWN CHILDREN UNDER 18 YEARS (WHITE ALONE, NOT HISPANIC OR LATINO HOUSEHOLDER) [31] - Universe: Households with a householder (WHITE ALONE, NOT HISPANIC OR LATINO HOUSEHOLDER) [31] - Universe: Households with a householder who is White alone, not Hispanic or Latino.

# SCHOOL ENROLLMENT BY LEVEL OF SCHOOL BY TYPE OF SCHOOL FOR THE POPULATION 3 YEARS AND OVER

#### Source data for Chart 2

	African American	White, Not Hispanic
	Craighead County, Arkansas	Craighead County, Arkansas
Total:	6,054	69,917
Enrolled in nursery school, preschool:	194	1,175
Public school	173	510
Private school	21	665
Enrolled in kindergarten:	129	861
Public school	129	787
Private school	0	74
Enrolled in grade 1 to grade 8:	981	7,553
Public school	972	7,018
Private school	9	535
Enrolled in grade 9 to grade 12:	446	3,571
Public school	446	3,432
Private school	0	139
Enrolled in college:	1,022	5,618
Public school	1,017	5,323
Private school	5	295
Not enrolled in school	3,282	51,139

Source: Data Set: Census 2000 Summary File 3 (SF 3) - Sample Data - P146B. HOUSEHOLDS BY AGE OF HOUSEHOLDER BY HOUSEHOLD TYPE (INCLUDING LIVING ALONE) BY PRESENCE OF OWN CHILDREN UNDER 18 YEARS (BLACK OR AFRICAN AMERICAN ALONE HOUSEHOLDER) [31] - Universe: Households with a householder who is Black or African American alone; P146I. HOUSEHOLDS BY AGE OF HOUSEHOLDER BY HOUSEHOLD TYPE (INCLUDING LIVING ALONE) BY PRESENCE OF OWN CHILDREN UNDER 18 YEARS (WHITE ALONE, NOT HISPANIC OR LATINO HOUSEHOLDER) [31] - Universe: Households with a householder who is White alone, not Hispanic or Latino.

### SEX BY EDUCATIONAL ATTAINMENT FOR THE POPULATION 25 YEARS AND OVER

#### Source data for Chart 3

	African American	White, Not Hispanic
	Craighead County, Arkansas	Craighead County, Arkansas
Total:	2,682	
Male:	1,125	21,946
Less than 9th grade	67	1,979
9th to 12th grade, no diploma	153	2,740
High school graduate (includes equivalency)	380	7,150
Some college, no degree	295	4,494
Associate degree	62	515
Bachelor's degree	138	3,229
Graduate or professional degree	30	1,839
Female:	1,557	24,548
Less than 9th grade	103	2,326
9th to 12th grade, no diploma	414	3,134
High school graduate (includes equivalency)	422	8,295
Some college, no degree	356	4,710
Associate degree	43	1,136
Bachelor's degree	159	3,076
Graduate or professional degree	60	1,871

Source: Data Set: Census 2000 Summary File 3 (SF 3) - Sample Data -- P148B. SEX BY EDUCATIONAL ATTAINMENT FOR THE POPULATION 25 YEARS AND OVER (BLACK OR AFRICAN AMERICAN ALONE) [17] - Universe: Black or African American alone 25 years and over; P148I. SEX BY EDUCATIONAL ATTAINMENT FOR THE POPULATION 25 YEARS AND OVER (WHITE ALONE, NOT HISPANIC OR LATINO) [17] - Universe: White alone, not Hispanic or Latino population 25 years and over.

### SEX BY EMPLOYMENT STATUS FOR THE POPULATION 16 YEARS AND OVER

#### **Source data for Charts 4 and 5**

	African American	White, Not Hispanic
	Craighead County, Arkansas	Craighead County, Arkansas
Total:	4,400	57,845
Male:	1,886	27,455
In labor force:	1,411	20,582
In Armed Forces	0	9
Civilian:	1,411	20,573
Employed	1,232	19,623
Unemployed	179	950
Not in labor force	475	6,873
Female:	2,514	30,390
In labor force:	1,782	17,471
In Armed Forces	0	7
Civilian:	1,782	17,464
Employed	1,502	16,574
Unemployed	280	890
Not in labor force	732	12,919

Source: Data Set: Census 2000 Summary File 3 (SF 3) - Sample Data -- P150B. SEX BY EMPLOYMENT STATUS FOR THE POPULATION 16 YEARS AND OVER (BLACK OR AFRICAN AMERICAN ALONE) [15] - Universe: Black or African American alone 16 years and over; P150I. SEX BY EMPLOYMENT STATUS FOR THE POPULATION 16 YEARS AND OVER (WHITE ALONE, NOT HISPANIC OR LATINO) [15] - Universe: White alone, not Hispanic or Latino population 16 years and over.

### **HOUSEHOLD INCOME IN 1999**

#### Source data for Chart 6

	African American	White, Not Hispanic
	Craighead County, Arkansas	Craighead County, Arkansas
Total:	2,304	29,138
Less than \$10,000	732	3,378
\$10,000 to \$14,999	265	2,469
\$15,000 to \$19,999	238	2,264
\$20,000 to \$24,999	223	2,417
\$25,000 to \$29,999	167	2,199
\$30,000 to \$34,999	137	2,043
\$35,000 to \$39,999	73	1,869
\$40,000 to \$44,999	111	1,826
\$45,000 to \$49,999	67	1,407
\$50,000 to \$59,999	122	2,450
\$60,000 to \$74,999	99	2,563
\$75,000 to \$99,999	55	2,314
\$100,000 to \$124,999	0	815
\$125,000 to \$149,999	8	396
\$150,000 to \$199,999	0	328
\$200,000 or more	7	400

Source: Data Set: Census 2000 Summary File 3 (SF 3) - Sample Data -- P151B. HOUSEHOLD INCOME IN 1999 (BLACK OR AFRICAN AMERICAN ALONE HOUSEHOLDER) [17] - Universe: Households with a householder who is Black or African American alone; P151I. HOUSEHOLD INCOME IN 1999 (WHITE ALONE, NOT HISPANIC OR LATINO HOUSEHOLDER) [17] - Universe: Households with a householder who is White alone, not Hispanic or Latino.

### **MEDIAN FAMILY INCOME IN 1999**

#### **Source data for Chart 7**

	African American	White, Not Hispanic
	Craighead County, Arkansas	Craighead County, Arkansas
Median family income in 1999	\$ 20,261	\$ 42,146

Source: Data Set: Census 2000 Summary File 3 (SF 3) - Sample Data -- P155B. MEDIAN FAMILY INCOME IN 1999 (DOLLARS) (BLACK OR AFRICAN AMERICAN ALONE HOUSEHOLDER) [1] - Universe: Families with a householder who is Black or African American alone; P155I. MEDIAN FAMILY INCOME IN 1999 (DOLLARS) (WHITE ALONE, NOT HISPANIC OR LATINO HOUSEHOLDER) [1] - Universe: Families with a householder who is White alone, not Hispanic or Latino.

### PER CAPITA INCOME IN 1999

#### **Source data for Chart 8**

	African American	White, Not Hispanic
	Craighead County, Arkansas	Craighead County, Arkansas
Per capita income in 1999	\$ 8,825	\$ 18,157

Source: Data Set: Census 2000 Summary File 3 (SF 3) - Sample Data -- P157B. PER CAPITA INCOME IN 1999 (DOLLARS) (BLACK OR AFRICAN AMERICAN ALONE) [1] - Universe: Black or African American alone; P157I. PER CAPITA INCOME IN 1999 (DOLLARS) (WHITE ALONE, NOT HISPANIC OR LATINO) [1] - Universe: White alone, not Hispanic or Latino population.

### POVERTY STATUS IN 1999 BY AGE

#### **Source data for Chart 9**

	African American	White, Not Hispanic
	Craighead County, Arkansas	Craighead County, Arkansas
Total:	5,941	
Income in 1999 below poverty level:	2,180	9,010
Under 5 years	356	876
5 years	74	131
6 to 11 years	332	811
12 to 17 years	198	652
18 to 64 years	1,114	5,449
65 to 74 years	82	536
75 years and over	24	555
Income in 1999 at or above poverty level:	3,761	61,528
Under 5 years	267	3,716
5 years	100	620
6 to 11 years	459	4,857
12 to 17 years	395	4,710
18 to 64 years	2,423	40,073
65 to 74 years	72	4,336
75 years and over	45	3,216

Source: Data Set: Census 2000 Summary File 3 (SF 3) - Sample Data -- P159B. POVERTY STATUS IN 1999 BY AGE (BLACK OR AFRICAN AMERICAN ALONE) [17] - Universe: Black or African American alone for whom poverty status is determined; P159I. POVERTY STATUS IN 1999 BY AGE (WHITE ALONE, NOT HISPANIC OR LATINO) [17] - Universe: White alone, not Hispanic or Latino population for whom poverty status is determined.

### **MEDIAN EARNINGS IN 1999**

#### **Source data for Chart 10**

	Africar	American	White	e, Not Hispanic
		ead County, kansas		ghead County, Arkansas
Median earnings in 1999				
Worked full-time, year-round in 1999				
Total	\$	19,472	\$	26,563
Male	\$	21,783	\$	30,848
Female	\$	18,420	\$	21,420
Other				
Total	\$	5,409	\$	8,732
Male	\$	4,884	\$	9,909
Female	\$	5,628	\$	7,707

Source: Data Set: Census 2000 Summary File 3 (SF 3) - Sample Data -- PCT74B. MEDIAN EARNINGS IN 1999 (DOLLARS) BY WORK EXPERIENCE IN 1999 BY SEX FOR THE POPULATION 16 YEARS AND OVER WITH EARNINGS (BLACK OR AFRICAN AMERICAN ALONE) [6] - Universe: Black or African American alone 16 years and over with earnings in 1999; PCT74I. MEDIAN EARNINGS IN 1999 (DOLLARS) BY WORK EXPERIENCE IN 1999 BY SEX FOR THE POPULATION 16 YEARS AND OVER WITH EARNINGS (WHITE ALONE, NOT HISPANIC OR LATINO) [6] - Universe: White alone, not Hispanic or Latino population 16 years and over with earnings in 1999.

### TENURE BY RACE OF HOUSEHOLDER

#### Source data for Chart 11

	Craighead County, Arkansas
Total:	32,301
Owner occupied:	20,649
Householder who is White alone	19,799
Householder who is Black or African American alone	580
Householder who is American Indian and Alaska Native alone	58
Householder who is Asian alone	43
Householder who is Native Hawaiian and Other Pacific Islander alone	0
Householder who is Some other race alone	54
Householder who is Two or more races	115
Renter occupied:	11,652
Householder who is White alone	9,556
Householder who is Black or African American alone	1,657
Householder who is American Indian and Alaska Native alone	43
Householder who is Asian alone	57
Householder who is Native Hawaiian and Other Pacific Islander alone	0
Householder who is Some other race alone	94
Householder who is Two or more races	245

White alone, not Hispanic	White, Not Hispanic
	Craighead County, Arkansas
Total:	29,151
Owner occupied	19,731
Renter occupied	9,420

Source: Data Set: Census 2000 Summary File 3 (SF 3) - Sample Data -- H11. TENURE BY RACE OF HOUSEHOLDER [17] - Universe: Occupied housing units; H13. TENURE (WHITE ALONE, NOT HISPANIC OR LATINO HOUSEHOLDER) [3] - Universe: Occupied housing units with a householder who is White alone, not Hispanic or Latino.

### **OCCUPANTS PER ROOM**

#### Source data for Chart 12

	African American	White, Not Hispanic
	Craighead County, Arkansas	Craighead County, Arkansas
Total:	2,237	29,151
1.00 or less occupants per room	2,106	8 28,624
1.01 or more occupants per room	131	527

Source: Data Set: Census 2000 Summary File 3 (SF 3) - Sample Data -- HCT29B. OCCUPANTS PER ROOM (BLACK OR AFRICAN AMERICAN ALONE HOUSEHOLDER) [3] - Universe: Occupied housing units with a householder who is Black or African American alone; HCT29I. OCCUPANTS PER ROOM (WHITE ALONE, NOT HISPANIC OR LATINO HOUSEHOLDER) [3] - Universe: Occupied housing units with a householder who is White alone, not Hispanic or Latino.

### **TELEPHONE SERVICE AVAILABLE**

#### Source data for Chart 13

	African American	White, Not Hispanic
	Craighead County,	Craighead County,
	Arkansas	Arkansas
Total:	2,237	29,151
With telephone service available	2,047	28,100
No telephone service available	190	1,051

Source: Data Set: Census 2000 Summary File 3 (SF 3) - Sample Data -- HCT32B. TELEPHONE SERVICE AVAILABLE (BLACK OR AFRICAN AMERICAN ALONE HOUSEHOLDER) [3] - Universe: Occupied housing units with a householder who is Black or African American alone; HCT32I. TELEPHONE SERVICE AVAILABLE (WHITE ALONE, NOT HISPANIC OR LATINO HOUSEHOLDER) [3] - Universe: Occupied housing units with a householder who is White alone, not Hispanic or Latino.

### **VEHICLES AVAILABLE**

#### Source data for Chart 14

	African American	White, Not Hispanic
	Craighead County, Arkansas	Craighead County, Arkansas
Total:	2,237	29,151
No vehicle available	481	1,435
1 or more vehicles available	1,756	27,716

Source: Data Set: Census 2000 Summary File 3 (SF 3) - Sample Data -- HCT33B. VEHICLES AVAILABLE (BLACK OR AFRICAN AMERICAN ALONE HOUSEHOLDER) [3] - Universe: Occupied housing units with a householder who is Black or African American alone;; HCT33I. VEHICLES AVAILABLE (WHITE ALONE, NOT HISPANIC OR LATINO HOUSEHOLDER) [3] - Universe: Occupied housing units with a householder who is White alone, not Hispanic or Latino.

### **PLUMBING FACILITIES**

#### Source data for Chart 15

	African American	White, Not Hispanic
	Craighead County, Arkansas	Craighead County, Arkansas
Total:	2,237	29,151
Complete plumbing facilities	2,221	29,057
Lacking complete plumbing facilities	16	94

Source: Data Set: Census 2000 Summary File 3 (SF 3) - Sample Data -- HCT34B. PLUMBING FACILITIES (BLACK OR AFRICAN AMERICAN ALONE HOUSEHOLDER) [3] - Universe: Occupied housing units with a householder who is Black or African American alone; HCT34I. PLUMBING FACILITIES (WHITE ALONE, NOT HISPANIC OR LATINO HOUSEHOLDER) [3] - Universe: Occupied housing units with a householder who is White alone, not Hispanic or Latino.

### **GROSS RENT AS A PERCENTAGE OF HOUSEHOLD INCOME IN 1999**

#### Source data for Chart 16

	African American	White, Not Hispanic	
	Craighead County, Arkansas	Craighead County, Arkansas	
Total:	1,657	9,324	
Less than 10 percent	79	515	
10 to 14 percent	123	1,162	
15 to 19 percent	199	1,247	
20 to 24 percent	152	1,112	
25 to 29 percent	136	858	
30 to 34 percent	89	692	
35 to 39 percent	96	486	
40 to 49 percent	194	658	
50 percent or more	488	1,534	
Not computed	101	1,060	

Source: Data Set: Census 2000 Summary File 3 (SF 3) - Sample Data -- HCT39B. GROSS RENT AS A PERCENTAGE OF HOUSEHOLD INCOME IN 1999 (BLACK OR AFRICAN AMERICAN ALONE HOUSEHOLDER) [11] - Universe: Specified renter-occupied housing units with a householder who is Black or African American alone; HCT39I. GROSS RENT AS A PERCENTAGE OF HOUSEHOLD INCOME IN 1999 (WHITE ALONE, NOT HISPANIC OR LATINO HOUSEHOLDER) [11] - Universe: Specified renter-occupied housing units with a householder) [11] - Universe: Specified renter-occupied housing units with a householder) [11] - Universe: Specified renter-occupied housing units with a householder who is White alone, not Hispanic or Latino.

### **MEDIAN GROSS RENT**

#### Source data for Chart 17

	Africa	n American	White, Not Hispa	anic
	-	ead County, kansas	Craighead Cou Arkansas	nty,
Median gross rent	\$	428	\$	462

Source: Data Set: Census 2000 Summary File 3 (SF 3) - Sample Data -- HCT37B. MEDIAN GROSS RENT (DOLLARS) (BLACK OR AFRICAN AMERICAN ALONE HOUSEHOLDER) [1] - Universe: Specified renter-occupied housing units paying cash rent with a householder who is Black or African American alone; HCT37I. MEDIAN GROSS RENT (DOLLARS) (WHITE ALONE, NOT HISPANIC OR LATINO HOUSEHOLDER) [1] - Universe: Specified renter-occupied housing units paying cash rent with a householder who is material and the set of the

### **MEDIAN HOME VALUE**

#### Source data for Chart 18

	African American	White, Not Hispanic
	Craighead County, Arkansas	Craighead County, Arkansas
Median value	\$ 61,100	\$ 80,100

Source: Data Set: Census 2000 Summary File 3 (SF 3) - Sample Data -- HCT42B. MEDIAN VALUE (DOLLARS) (BLACK OR AFRICAN AMERICAN ALONE HOUSEHOLDER) [1] - Universe: Specified owner-occupied housing units with a householder who is Black or African American alone; HCT42I. MEDIAN VALUE (DOLLARS) (WHITE ALONE, NOT HISPANIC OR LATINO HOUSEHOLDER) [1] - Universe: Specified owner-occupied housing units with a householder who is White alone, not Hispanic or Latino.